

CONTENTS





DIFFERENCE 10 reasons to buy a Swift Caravan

02



SPRITE
Explore the Sprite range inside and out

13



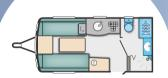
FEATURES
Impressive style, comfort
and technology

21



Choose the option that matches your style

24



SPECIFICATION

Choose from 10 models, from 2 to 6 berths

25



PARTNERS

Working together to bring you the best

28




Reasons to buy a Swift Caravan

Whether you are seeking exhilarating adventure or peace and tranquility, our aim at Swift is to make your holiday as comfortable and enjoyable as possible

Find out what sets Swift apart







Reliable Build Quality

Exclusive to Swift, SMART Construction is the UK's most popular modern construction system.

Years of research and rigorous testing went into its development.

No wonder we've given it a 10-year manufacturer bodyshell warranty







Protecting good looks

GRP outer skin, hail resistant roof and GRP front and rear gives a tougher exterior; more impact resistant than aluminium and easier to repair than ABS. Inside, cushioning tested to extreme, bleachable carpets and optional SwiftShield fabric are all designed to keep your home from home looking its best.

Swift caravans are built to last







Touch Control

Swift Command with new touchscreen control panel, user friendly design and easy to follow navigation with compatible smartphone app to manage key functions like heating.

Vehicle management at your fingertips







Secure and Save

With a pre-installed Swift Command Thatcham Category 6 approved pro-active tracker (subject to annual subscription) and VIN CHIP™ identification system concealed within construction to deter theft and aid quick recovery, you can better secure your vehicle and save with insurance discounts (Discounts depend on insurance provider).

Enjoy extra peace of mind








Outstanding Customer Service

Get issues resolved promptly with Connect Direct, our dedicated online customer service account for new owners. Report any problems directly to Swift, and we'll work with your dealer to resolve it as quickly as possible.

With you every step of the way







Approved Dealer Network

With the largest dealer network, expert advice is on hand right across the UK thanks to our Approved Dealer Programme. Extensive training programmes for dealer teams through the Swift Academy to support and enhance your Swift experience.

Wherever you wander, you're never too far from a Swift Dealer







Relaxing Space

Stay warm and sleep tight every night with Grade 3 heating and insulation along with a Duvalay Duvalite lightweight memory fibre mattress, exclusive to Swift, on all fixed beds.

Relax in comfort on the premium seating – with supportive cushioning and sprung beech slats.

You're assured of a comfortable stay







Wide Choice

We have different caravans ranges to suit most budgets and styles – each with multiple layout options and weights suitable for a range of tow cars.

We have the UK's best-selling caravan range







Pioneers

Innovation is at the heart of our ethos, we never stand still. This philosophy spans everything Swift builds. From aerodynaimc profiling through to modern interior styling, we ensure our products look sensational and work intuitively. We are proud recipients of a Red Dot Award.

Think contemporary design and clever storage solutions



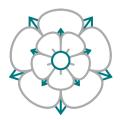


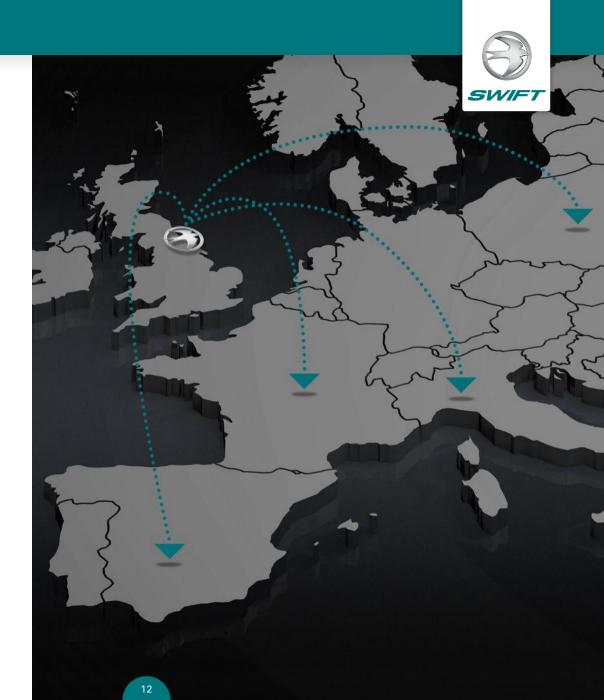


Europe's No.1 Brand

British owned, Swift started life as a family business in 1964 and retains that ethos today. We directly employ over 1,200 people, boosting the local economy, developing local expertise and reinforcing the power of British manufacturing.

Proud to be Yorkshire Born and Bred







PURE SATISFACTION



Sprite is the UK's best-selling, multi-award winning caravan range. Completely redesigned last season it has a more up-market feel, yet still honours its heritage and continues to revolutionise entry-level caravanning.

Built with industry leading SMART construction, the Sprite is more durable making it an even better investment, and with ten layouts including four twin axle models, it's easy to match a caravan to your budget.

Attractive pricing combined with great features and a wide range of options, make Sprite even more desirable.










Staying ahead of its rivals and perfected over generations, the affordable, stylish and lightweight Sprite range once again takes the crown as the UK's best selling caravan range.

With three opening front windows, stylish 'Tyrion' soft furnishings, low energy LED lighting throughout, fast heat up Truma Combiboiler and well equipped kitchen and washroom; you may be surprised you've walked into a Sprite and this is the secret to its success.

There is a wide range of options including a panoramic sunroof and Diamond Pack, which are so competitively priced, they are always selected.







This season's refinements include a redesign of the front chest and binnacle area which now features a soft close drawer with concealed drawer inside. Practical changes include better access to sockets in the kitchen and new modern slate grey worktops.

Boosting specification levels further is the enhanced Swift Command control system. This now comes with a new larger 7", easier to use, LCD colour touchscreen control panel with improved functionality and app interface. It now features integrated DAB and FM radio tuning and sound setting control as part of the Diamond Pack.

The option to subscribe to a pre-installed Thatcham Category 6 approved pro-active tracker provides added protection.













SPRITE HIGHLIGHTS

- O1. NEW larger 7", easier to use, LCD colour touchscreen control panel with improved functionality and app interface, featuring NEW integrated DAB and FM radio tuning and sound setting control (part of Diamond Pack)
- O2. NEW wide front chest featuring a matt white soft close drawer with concealed drawer inside, convenient slide-out extending top and NEW front binnacle design incorporating chrome effect sockets surround and NEW USB points (except Quattro EW)
- **03.** Sweeping front robust GRP panel incorporating wide access gas locker door and hail resistant GRP roof
- 04. External robust rear GRP panel with exclusive LED rear light clusters, LED high level marker and brake light which provide better visibility in poor weather
- **05.** 1.95m (6'5") internal headroom with optional panoramic front sunroof incorporating fully integrated curved blind system
- **06.** Stylish 'Tyrion' interior soft furnishing scheme and 'Aralie Sen' woodgrain with contemporary matt white overhead lockers with push button chrome handles
- **07. NEW** modern slate grey kitchen worktop and table top colour
- 08. Granite effect kitchen sink with removable extension drainer with dedicated storage and NEW improved access to sockets in kitchen area
- 09. Exclusive Duvalay Duvalite Apollo Luxe mattress containing Freshtec – a market leading high spec foam offering maximum airflow for a cool, comfortable good night's sleep (model specific)
- 10. Beech slat seat and bed bases with sprung hinged tops for extra comfort and easy access & bed make-up system with slats retained on track (model specific)
- 11. Ecocamel Orbit shower head with on/off button for a powerful shower that uses less water and shower bi-fold door retained on track for improved access with travel lock (model specific)
- **12.** Class leading Truma blown air heating system with a Truma Combi boiler
- Dometic 100 litre, electronic ignition fridge with removable freezer compartment, black effect finish and digital controls
- **14.** Thetford 3 burner hob with **NEW** glass lid cut-out safety feature, oven and separate grill
- **15.** Ventilated microwave oven with digital control (part of Diamond Pack)
- **16.** Internal LED lighting throughout with enhanced over locker lighting and downlights in lounge



































SPRITE FEATURES

Exterior

- European Whole Vehicle Type Approval ensures compliance with strict weight, dimension and safety regulations
- EN1645 Grade 3 classification for heating and thermal insulation
- Overall body width 2.25/7'5"
- AL-KO galvanised steel chassis with Euro-axle
- SMART construction with GRP body panels:
- Strong, moisture proof 'PURe' polyurethane timber-less framed body shell with polystyrene insulation core (25mm in sidewalls, 32mm in roof)
- Robust balanced panel side walls with GRP outer and inner skin
- 44mm 'sandwich' floor construction with GRP outer skin, ply upper and high rigidity Styrofoam core
- Hail resistant exterior GRP roof, fully bonded for extra strength and flatness
- Sweeping front panel in GRP with triple flush fitting opening windows and exclusive LED front marker lights
- Full height GRP rear panel
- Streamlilned aerodynamic profile
- Stylish exterior graphics scheme
- Exclusive LED rear light clusters, LED high level marker and brake light which provide better visibility in poor weather
- LED side marker running lights
- Wide access gas locker door with two compression locks
- Fully double-glazed opening windows (no single-glazed cold areas)
- Screen printed side windows with graphite grey tint
- Surface mounted impact resistant skirt system

- Semi-recessed body colour awning rail both sides
- Steel wheel and trims
- High tyre rating a load margin is included in the tyre specification
- 13-pin 'Jaeger' 12V car connector
- AL-KO overrun device
- AL-KO carabineer breakaway cable
- Step-on hitch cover for easier cleaning of front windows
- Bulkhead mounted regulator suitable for use with either propane or butane bottles
- LED awning light
- Exterior one-piece door with interior moulded liner, chrome handle and concealed hinges
- Exterior access battery box with mains electric inlet (battery not included)
- Entrance step
- Fixing bars for optional Thule rear mounted cycle rack

Interior

- 1.95m (6'5") headroom
- Tyrion soft furnishing scheme
- Curtains to all windows (except washroom and bunk bed windows – model specific)
- Twin curtain track for improved hanging and ease of use
- 'Aralie Sen' woodgrain and complementary furniture with matt white overhead lockers
- Positive overhead locker catches for secure storage on the move with chrome handles
- Side corner opening lockers and shelves in selected lockers for extra storage
- Chrome effect sockets and switches

- NEW wide front chest featuring a soft close drawer with concealed drawer inside and convenient slide-out extending top (except Quattro EW)
- **NEW** front binnacle design incorporating chrome effect sockets surround
- Sectioned removable carpets for flexibility (not washroom)
- French Oak effect, high impact, scratch resistant floor lino
- Seat bases featuring spaceframe construction with full front access and space for larger items
- Tri-foam bedding to seat and backrests for seating and sleeping comfort
- Seat and backrest ventilation boards (model specific)
- Beech slat seat and bed bases for extra comfort and sprung hinged tops for easy access
- Bed make-up system with slats retained on track (model specific)
- Exclusive Duvalay Duvalite Apollo Luxe mattress containing Freshtec – a market leading high spec foam offering maximum airflow for a cool, comfortable good night's sleep (model specific)
- Fixed beds with aluminium bed frames to maximise strength and storage space
- Areas under beds and seats, and washroom areas warmed by Truma blown air system
- Mini-Heki rooflights with flyscreen and adjustable concertina blind in kitchens and bedrooms (model specific)
- Midi-Heki rooflight with flyscreen and adjustable concertina blind in lounge
- Dining table suitable for full-size place settings

- NEW modern slate grey worktop and table top colour to complement the interior fabric scheme
- Granite effect kitchen sink
- Removable extension drainer with dedicated storage
- Foldaway kitchen worktop extension (model specific)
- NEW improved access to kitchen sockets
- Wire basket in kitchen cupboard
- Cutlery drawer on smooth-action steel runners
- Chrome finish crockery rack
- Chrome effect swivel spout kitchen and vanity taps for improved use
- Thick washroom doors with domestic style locks and handles
- Easy clean white gloss walls in shower area
- Rectangular vanity bowl for easier washing (model specific)
- Shower bi-fold door retained on track for improved access with travel lock (Alpine 2, Major 4 SB, Major 6, Major 6 TD, Quattro DD & Quattro EW)
- One piece 'Vellamo' shower cubicle with curved sliding door (Major 4 EB & Quattro EB)
- Micro-Heki rooflight in all washrooms
- · Cassette flyscreens and blinds on all windows
- Retained embroidered entrance mat



SPRITE FEATURES

Equipment

- Exclusive Swift Command control system with NEW larger 7" LCD colour touchscreen panel with improved user interface and functionality featuring;
- NEW integrated DAB and FM radio tuning and sound setting control (part of Diamond Pack)
- NEW simplified controls for monitoring and managing:
- Power
- Battery selection, battery level meter and power usage
- 230V AC load limiter (settable between 5 amps & 16 amps)
- Solar panel charging levels (where fitted)
- Heating control of Truma system
- Environment monitoring with internal & external temperature and internal humidity levels
- Selected lighting control
- Water system controls and tank levels (when fitted)
- Air-conditioning compatible with Dometic and Truma (dealer fit option, model dependent)
- Swift Command App with **NEW** interface that is easier to use and more intuitive, enabling you to manage and monitor key vehicle functions from your mobile device including power, heating and selected lighting
- Incorporates a simpler connectivity selection
- Bluetooth connectivity when with the vehicle
- Wi-Fi / GSM connectivity when away from the vehicle
- Includes the useful 'Places of Interest' feature including 'Campsites' from the Camping & Caravanning Club and Swift dealership locations

- Dual fuel heating with Truma Combi 4 Boiler (1.8kW electric / 4kW gas / 3.8kW dual)
- Digital programmable controller for heating and hot water
- Thetford 3 burner hob with NEW glass lid cut out safety feature, oven and separate grill
- Dometic 100 litre, electronic ignition fridge with removable freezer compartment, black effect finish and digital controls
- Ecocamel Orbit shower head with on/off button for a powerful shower that uses less water
- Thetford C260 toilet with electric flush and 18 litre wheeled waste tank
- High flow rate in-board pump with chrome effect taps for reliable, high performance water supply
- Inboard semi-rigid fresh water pipes
- Large bore underslung rigid waste pipes
- Isolation taps for gas appliances
- Fully protected mains electric system
- 25 amp switchmode charger/transformer
- LED lighting throughout interior including:
- Downlights in lounge
- Over locker lighting
- Status 570 directional Digital / Analogue TV/ FM aerial and booster
- TV station with 230V, 12V and aerial sockets (two in selected models)
- •TV bracket including a travel lock where applicable
- A minimum of four 230V sockets throughout and twin USB points for easy charging of portable devices
- Additional coat hooks or towel ring (model specific)
- 25 metre mains hook-up cable

Safety and Security

- Swift Command Tracker, a Thatcham Category 6 approved pro-active tracker pre-installed as part of Swift Command system (subject to annual subscription)
- Convenient one-key high security locks
- Smoke alarm
- Carbon monoxide detector
- CRiS identity number labels to windows and caravan chassis
- VIN CHIP™ identification system concealed within construction to deter theft and aid quick recovery

Customer Service

• Exclusive Connect Direct online account with direct access to Swift

Factory Fit Options

- Diamond Pack:
- NEW integrated DAB and FM radio tuning and sound setting control (part of Swift Command control system)
- 'Edge' alloy wheels
- AL-KO AKS 3004 Stabiliser
- AL-KO Secure wheel lock receiver (two on Quattro)
- Door flyscreen with easy concertina action
- Microwave oven
- Two scatter cushions (four in Quattro EW)
- Steel spare wheel
- Panoramic front sunroof incorporating fully integrated curved blind system, recessed lighting and speakers
- **NEW** SwiftShield stain-resistant, easy-clean seating fabric with soft suede like texture
- AL-KO ATC trailer stability control


Dealer Fit Options

- Alarm system (infra-red with tilt sensor and key-fob operation)
- AL-KO Secure wheel lock
- Wrap-around front seating in addition to drawer chest
- Weight plate upgrade (model dependent)
- Roof mounted air conditioning unit (model dependent)
- Roof mounted solar panel
- Oyster satellite system (model dependent)
- Thule rail mounted rear cycle rack



SPRITE FABRIC OPTIONS

Within the Sprite range there are two fabric options available. The 'Tyrion' scheme that comes as standard and the optional SwiftShield scheme. Please ask your dealer for full details.







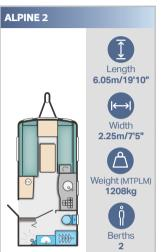
SwiftShield fabric has a soft suede type feel and has been treated during manufacturing to resist stains. It is very easy to clean and just requires a soft cloth dampened with water to remove most stains.

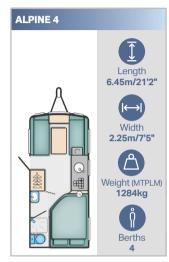
SwiftShield is exclusive to Swift Group, you can find out more on Swift TV.

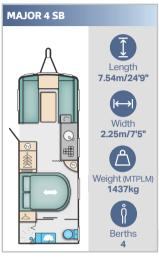
www.swifttv.co.uk

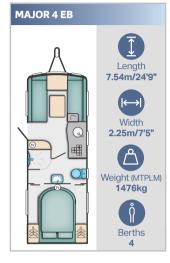


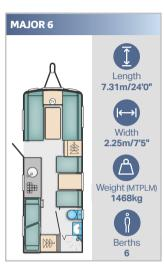
SPRITE RANGE QUICK VIEW

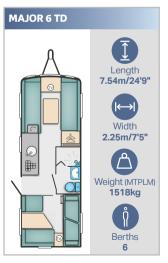


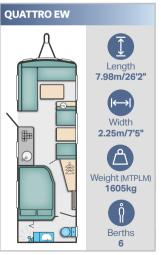


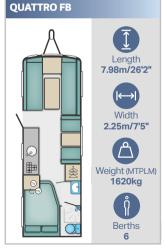


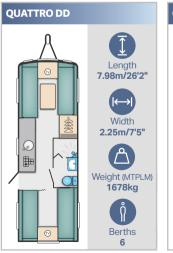


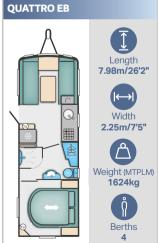












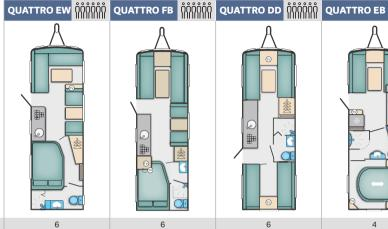
SPRITE SPECIFICATION	ALPINE 2	ALPINE 4	MAJOR 4 SB	MAJOR 4 EB	MAJOR 6	MAJOR 6TD NON NO
Berths	2	4	4	4	6	6
Number of Axles	1	1	1	1	1	1
Internal Length (at bed box height)	4.34m / 14'3"	4.74m / 15'7"	5.83m / 19'2"	5.83m / 19'2"	5.60m / 18'4"	5.83m / 19'2"
Overall Width#	2.25m / 7'5"	2.25m / 7'5"	2.25m / 7'5"	2.25m / 7'5"	2.25m / 7'5"	2.25m / 7'5"
Overall Height (inc. TV Aerial)#	2.59m / 8'6"	2.59m / 8'6"	2.59m / 8'6"	2.59m / 8'6"	2.59m / 8'6"	2.59m / 8'6"
Maximum Internal Headroom	1.95m / 6'5"	1.95m / 6'5"	1.95m / 6'5"	1.95m / 6'5"	1.95m / 6'5"	1.95m / 6'5"
Overall Length#	6.05m / 19'10"	6.45m / 21'2"	7.54m / 24'9"	7.54m / 24'9"	7.31m / 24'0"	7.54m / 24'9"
Awning A/A Dimension	8.59m / 28'2"	8.99m / 29'6"	10.08m / 33'1"	10.08m / 33'1"	9.85m / 32'4"	10.08m / 33'1"
Mass in Running Order (inc. tolerance)	1042kg / 20.5cwt	1094kg / 21.5cwt	1236kg / 24.3cwt	1275kg / 25.1cwt	1249kg / 24.6cwt	1297kg / 25.5cwt
Maximum Technical Permissible Laden Mass	1208kg / 23.8cwt	1284kg / 25.3cwt	1437kg / 28.3cwt	1476kg / 29.1cwt	1468kg / 28.9cwt	1518kg / 29.9cwt
Total User Payload	166kg / 3.3cwt	190kg / 3.7cwt	201kg / 4.0cwt	201kg / 4.0cwt	219kg / 4.3cwt	221kg / 4.4cwt
Personal Effects Payload	121kg / 2.4cwt	145kg / 2.9cwt	156kg / 3.1cwt	156kg / 3.1cwt	174kg / 3.4cwt	176kg / 3.5cwt
Options	45.0kg / 0.9cwt	45.0kg / 0.9cwt	45.0kg / 0.9cwt	45.0kg / 0.9cwt	45.0kg / 0.9cwt	45.0kg / 0.9cwt
Tyre Size	185 R14C 102Q	185 R14C 102Q	185 R14C 102Q	185 R14C 102Q	185 R14C 102Q	185 R14C 102Q
Thermal Insulation Grade	Three	Three	Three	Three	Three	Three
BED SIZES						
	202cm x 180cm / 6'8" x 5'11"	202cm x 128cm / 6'8" x 4'2"	202cm x 159cm / 6'8" x 5'3		202cm x 170cm / 6'8" x 5'7"	
Or Front Nearside Single	190cm x 72cm / 6'3" x 2'4"		159cm x 72cm / 5'3" x 2'4"	159cm x 72cm / 5'3" x 2'4"		190cm x 72cm / 6'3" x 2'4"
And Front Offside Single	180cm x 72cm / 5'11" x 2'4"		159cm x 72cm / 5'3" x 2'4"	159cm x 72cm / 5'3" x 2'4"		180cm x 72cm / 5'11" x 2'4"
Rear Double		189cm x 132cm / 6'2" x 4'4"	185cm x 133cm / 6'1" x 4'4	190cm x 133cm / 6'3" x 4'4"		
Side/Rear Single Offside					180cm x 83cm / 5'11" x 2'9"	
Side/Rear Single Nearside						180cm x 67cm / 5'11" x 2'2"
Middle Side Bunk Offside					176cm x 59cm / 5'9" x 1'11"	
Middle Side Bunk Nearside						176cm x 59cm / 5'9" x 1'11"
Side Double Offside						
Rear Side Fixed Bunks					183cm x 57cm / 6'0" x 1'10"	183cm x 57cm / 6'0" x 1'10"

SPRITE SPECIFICATION

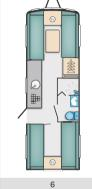














	_		~	· ·
Number of Axles	2	2	2	2
Internal Length (at bed box height)	6.27m / 20'7"	6.27m / 20'7"	6.27m / 20'7"	6.27m / 20'7"
Overall Width#	2.25m / 7'5"	2.25m / 7'5"	2.25m / 7'5"	2.25m / 7'5"
erall Height (inc. TV Aerial)#	2.59m / 8'6"	2.59m / 8'6"	2.59m / 8'6"	2.59m / 8'6"
ximum Internal Headroom	1.95m / 6'5"	1.95m / 6'5"	1.95m / 6'5"	1.95m / 6'5"
Overall Length#	7.98m / 26'2"	7.98m / 26'2"	7.98m / 26'2"	7.98m / 26'2"
Awning A/A Dimension	10.52m / 34'6"	10.52m / 34'6"	10.52m / 34'6"	10.52m / 34'6"
Mass in Running Order (inc. tolerance)	1380kg / 27.2cwt	1395kg / 27.5cwt	1453kg / 28.6cwt	1419kg / 27.9cwt
Maximum Technical Permissible Laden Mass	1605kg/31.6cwt	1620kg / 31.9cwt	1678kg / 33.0cwt	1624kg / 32.0cwt
Total User Payload	225kg / 4.4cwt	225kg / 4.4cwt	225kg / 4.4cwt	205kg / 4.0cwt
Personal Effects Payload	180kg / 3.5cwt	180kg / 3.5cwt	180kg / 3.5cwt	160kg / 3.1cwt
Options	45.0kg / 0.9cwt	45.0kg / 0.9cwt	45.0kg / 0.9cwt	45.0kg / 0.9cwt
Tyre Size	185/70 R14 88T	185/70 R14 88T	185/70 R14 88T	185/70 R14 88T
Thermal Insulation Grade	Three	Three	Three	Three
SIZES				

Options	45.0kg / 0.9cwt	45.0kg / 0.9cwt	45.0kg / 0.9cwt	45.0kg / 0.9cwt
Tyre Size	185/70 R14 88T	185/70 R14 88T	185/70 R14 88T	185/70 R14 88T
Thermal Insulation Grade	Three	Three	Three	Three
BED SIZES				
Front Double	206cm x 134cm / 6'9" x 4'5"	202cm x 180cm / 6'8" x 5'11"	202cm x 180cm / 6'8" x 5'11"	202cm x 159cm / 6'8" x 5'3"
Or Front Nearside Single		180cm x 72cm / 5'11" x 2'4"	190cm x 72cm / 6'3" x 2'4"	159cm x 72cm / 5'3" x 2'4"
And Front Offside Single		190cm x 72cm / 6'3" x 2'4"	180cm x 72cm / 5'11" x 2'4"	159cm x 72cm / 5'3" x 2'4"
Rear Double	194cm x 132cm / 6'4" x 4'4"	192cm x 132cm / 6'4" x 4'4"	185cm x 132cm / 6'1" x 4'3"	185cm x 133cm / 6'1" x 4'4"
Side/Rear Single Offside	180cm x 62cm / 5'11" x 2'0"	180cm x 62cm / 5'11" x 2'0"	185cm x 64cm / 6'1" x 2'1"	
Side/Rear Single Nearside			175cm x 64cm / 5'7" x 2'1"	
Middle Side Bunk Offside	176cm x 59cm / 5'9" x 1'11"	176cm x 59cm / 5'9" x 1'11"	173cm x 59cm / 5'8" x 1'11"	
Middle Side Bunk Nearside			163cm x 59cm / 5'4" x 1'11"	
Side Double Offside				
Rear Side Fixed Bunks				

SPECIFICATION NOTES

MASSES: The masses are calculated in accordance to EU regulation 1230/2012 and NCC code of practice 304.

The Mass in Running Order (MRO) comprises:

- 1. The mass of the empty caravan as supplied by Swift including loose items such as the hookup cable, kit bag, entrance step, manuals etc.
- 2. 10kg allowance for LPG

The MRO is calculated with the fresh water tank, toilet flush tank and water heater empty. If you travel with water in the fresh water tank, toilet flush tank and the water heater the payload will reduce accordingly.

The personal effects is based on the number of berths and the length of the caravan and includes an allowance of 20kg for a leisure battery.

The Maximum Technical Laden Mass (MTPLM) is the maximum mass allowed when the caravan is fully laden.

WARNING: Under no circumstances should the MTPLM be exceeded.

BED SIZES: Please note that the front double bed sizes quoted are for seating configurations without chest of drawers. The front double bed width for a layout with a chest of drawers fitted will be reduced by 0.4m(1'4") from that stated.

AWNING SIZES: Due to the varying awning designs and sizes the awning sizes given are approximate only. Specific awning sizes must be confirmed by your dealer or the awning manufacturer prior to purchase.

- # The dimensions given are approximate due to slight variations in suspension ride heights, loading conditions and tyre pressures
- * Estimated weight or bed size

Customers should verify the actual dimensions of their touring caravan before committing to anything that could be impacted by these dimensions.

Please note: Any dealer fit options will reduce the overall payload available to the user of the caravan. If you require additional payload it is possible to upgrade the MTPLM to the upper limit. Please contact your caravan dealer for more information.

LED ROAD LIGHTS: Certain vehicles may require a secondary fuse box when towing models fitted with LED road lighting.



VALUE ADDED PARTNERS



Swift is delighted to have secured exclusivity to fit the Duvalite mattress as standard in all fixed bed models across all caravan ranges. This innovative lightweight Memory Fibre Mattress is as comfortable as memory foam but has many other benefits. Constantly innovating Duvalay ensure our customers have the premium night's sleep they need and deserve.



Truma provide one of the industry's leading heating systems which features as standard on Sprite models. The Truma Combi heater is lightweight and compact as well as quiet in operation, and there is an efficient boost function for a fast supply of warm water and room heating in a short time. Truma carry out cold chamber testing of our products to prove they meet the Grade 3 standard for heating and insulation.



Swift recommend Oyster satellite TV and broadband. Permanently mounted dishes fold away neatly when travelling then raise and locate the satellite signal automatically seconds after activation. Made in Germany. they come with a 3 year warranty and there is a dedicated UK service centre.



Swift Group are proud to support a charity local to them called the Daisy Appeal. The Daisy appeal is giving loved ones faster, more accurate, diagnosis of three of the region's biggest killers - cancer, heart disease, and dementia.

The Charity's aim is to provide a worldclass PET-CT scanning facility which will provide a comprehensive clinical service alongside an ambitious clinical research programme exploring new applications of imaging techniques.

Currently in the UK, most PET-CT scanning is carried out on cancer patients. However, it has great potential in various heart, neurological and other diseases. Many of these will necessitate the use of short half-life radioactive 'markers' which will need to be manufactured on site. Hence the requirement of a purpose built cyclotron, radiochemistry and radiopharmacy facility.

For every caravan, motorhome and holiday home sold, Swift Group make a donation to the Daisy Appeal, helping them to reach their goal of becoming the UK's number one PET-CT service.

To find out more visit www.daisyappeal.org







Diamondbrite

LEISURE

Swift are partnering with Diamondbrite Leisure - the ultimate in Paint & Upholstery Protection for your caravan. The exterior nano-ceramic treatment forms a high-gloss coating for easier cleaning and never needs polishing, while the upholstery protection resists staining. It is professionally applied at your dealership and comes with a lifetime quarantee plus complimentary aftercare pack.





VISIT SWIFTGROUP.CO.UK TO...

Configure your model

Watch videos

Download brochures and handbooks

Find a dealer

Social

DISCLAIMER

This brochure does not constitute an offer by Swift Group Limited (Swift). Swift reserves the right to alter specifications and prices at any time as materials and conditions demand. Distributors and dealers sell Swift products on their own account and not as agents of Swift. Accordingly, they have no authority to bind Swift or to make any representation or undertaking whatsoever on behalf of Swift. All props are for photographic purposes only and are not included in the specification. Models shown may be fitted with optional extras. Issued September 2018.

